




# **Snapshot**

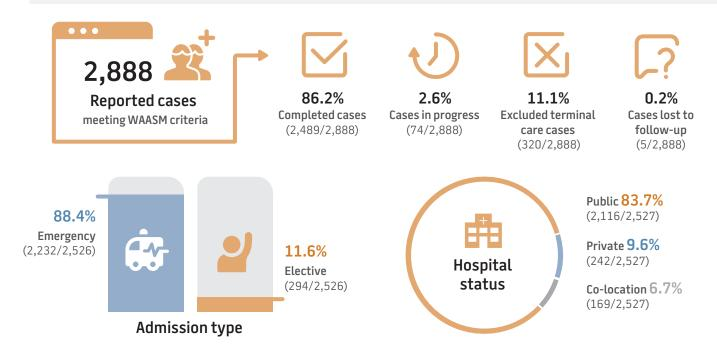
This snapshot covers cases reported to WAASM from **1 January 2019 to 31 December 2023**.

Note that differences in denominators are due to incomplete information provided in surgical case forms (SCFs) and assessment forms, resulting in missing data.

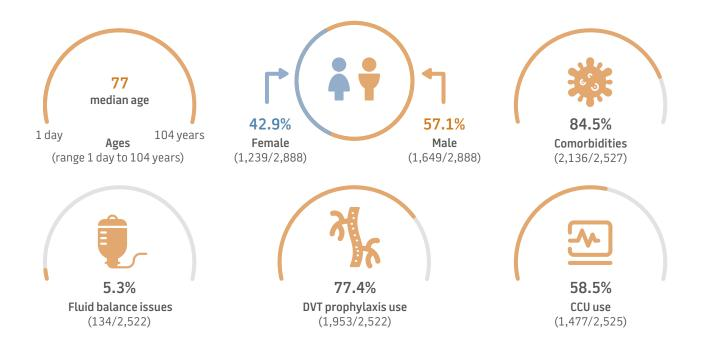
# Participation



# Analysis and audit numbers



# Risk profile



#### Patient transfers











29.9% **Patients transferred** (753/2,521)

11.4% Delay in transfer (85/746)

4.3% Insufficient clinical information (32/743)

4.0% Inappropriate transfer (30/745)

2.4% Inappropriate level of care (18/742)

### **Operations**











63.5% Patients had surgery (1,605/2,527)

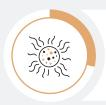
93.4% Consultant surgeons who made the decision to operate (1,987/2,127)

67.7% Consultant surgeons who performed the surgery (1,440/2,127)

14.3% Unplanned returns to theatre (230/1,604)

4.3% Operations abandoned on finding a terminal situation (90/2,115)

## Infection













31.0% Patients with clinically significant infection (783/2,524)

53.8% Infection acquired prior to admission (421/782)

46.2% Infection acquired during admission (361/782)

26.0% Infection acquired preoperatively (94/361)

55.7% Infection acquired postoperatively (201/361)

### Peer-review outcomes

















14.4%

Cases with one or more clinical management issues (358/2,489)

584 Number of clinical management issues

11.1% Adverse events (65/584)

46.2% Adverse events that caused death (30/65)

30.0% Definitely preventable adverse events that caused death (9/30)

